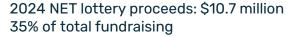
# CRITICAL CARE, ANYWHERE

\_\_\_STARS®

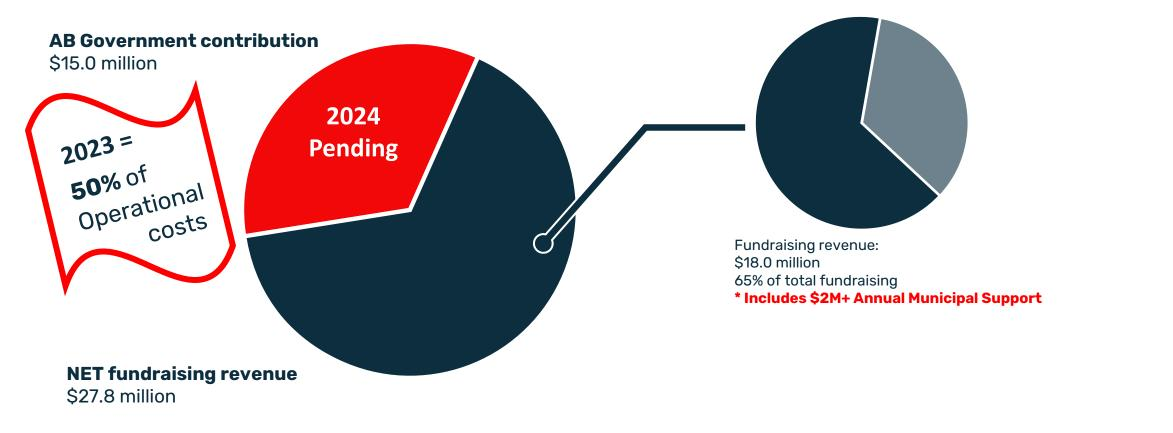
Your best hope, in a worst-case scenario.



### STARS ALBERTA REVENUE FISCAL 2023



- STARS LOTTERY
- Provides for one base in Alberta!



FUELED BY GENEROSITY. Achieving success together.

## **ESSENTIAL SERVICE FOR ALL**

**New! 9 rural municipalities New! 10 urban municipalities Requests Pending** 

Over 90% Alberta Municipalities

Range: \$2 - \$90 per capita

**Over 75% Regional Leaders** 

Fixed rate/Standing motion / Alleviate fluctuation

Partnerships ensure health & safety for residents

#### (9) MUNICIPAL LEADERS

- Fixed rate / Standing Motion
- Included in Protective Services
- **Welcome Birch Hills County!** 
  - June 21st \$500K Logo Unveil

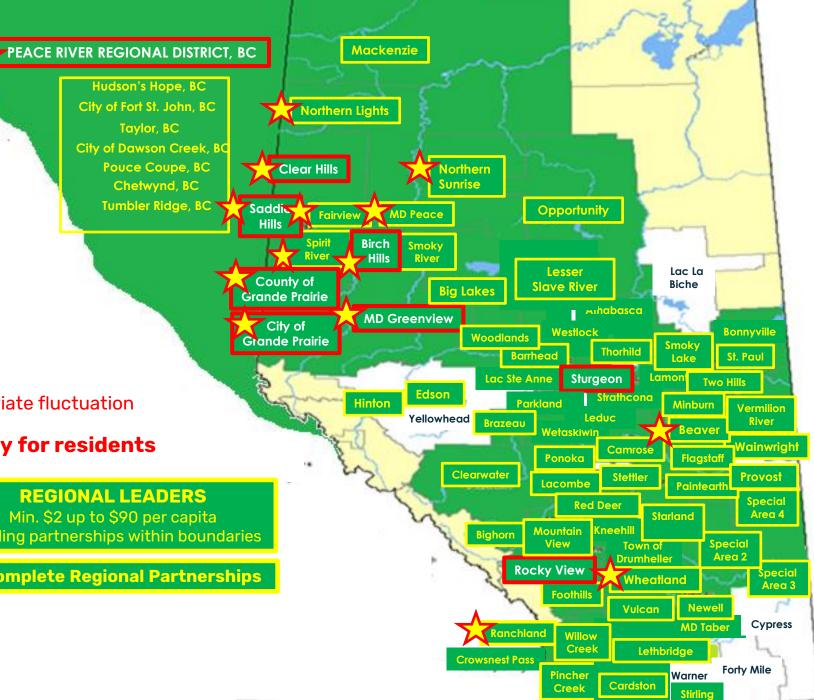
\*GREEN = AB/BC municipalities

\*WHITE = non-supporter

### **REGIONAL LEADERS** Min. \$2 up to \$90 per capita

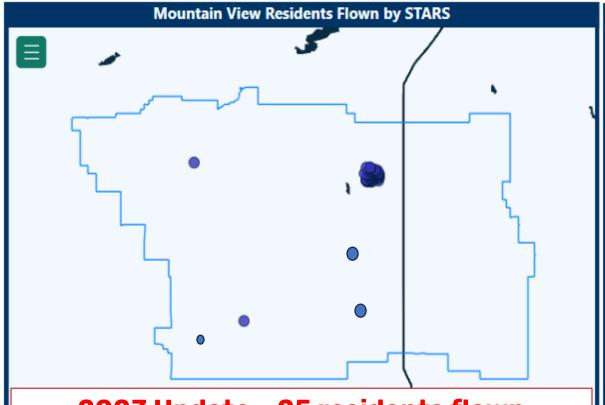
Building partnerships within boundaries

**Complete Regional Partnerships** 



MOUNTAIN VIEW COUNTY @ April 30, 2024	2019	2020	2021	2022	2023	2024	TOTAL
Near Carstairs	3	1	2	7		3	16
Near Cremona		2	2	4	1	1	10
Near Crossfield (within Mountain View County)				1			1
Didsbury Hospital critical inter-facility transfers	17	6	13	10	15	1	62
Near Didsbury	2	3	5	5	3		18
Near Linden (within Mountain View County)				1			1
Near Madden (within Mountain View County)			1		1		2
Olds Hospital critical inter-facility transfers	10	8	18	16	18	5	75
Near Olds	3	4	5	4	2		18
Sundre Hospital critical inter-facility transfers	11	4	16	19	8	2	60
Near Sundre (scene and search & rescue)	4	5	6	5	10	4	34
<b>Near Torrington</b> (within Mountain View County)	1				1		2
Near Water Valley	1	1	2	2	2		8
TOTAL * Averages 58 missions per year * Served by Calgary and Edmonton bases	52	34	70	74	61	16	307

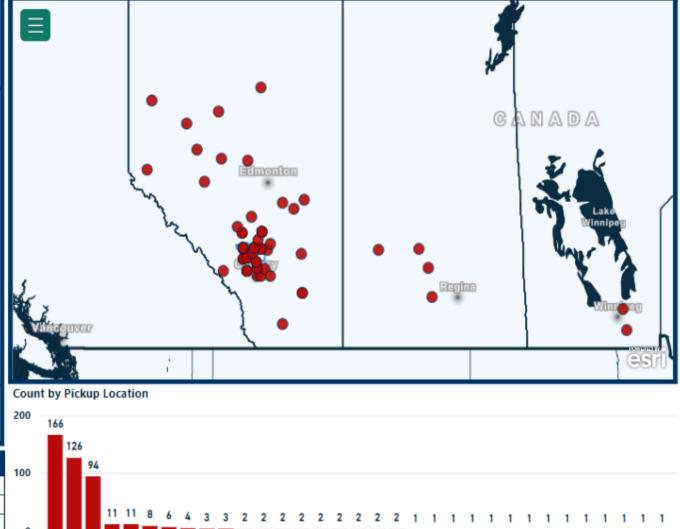
### Within Mountain View County Boundaries - Patients Flown by STARS (2010-Present)



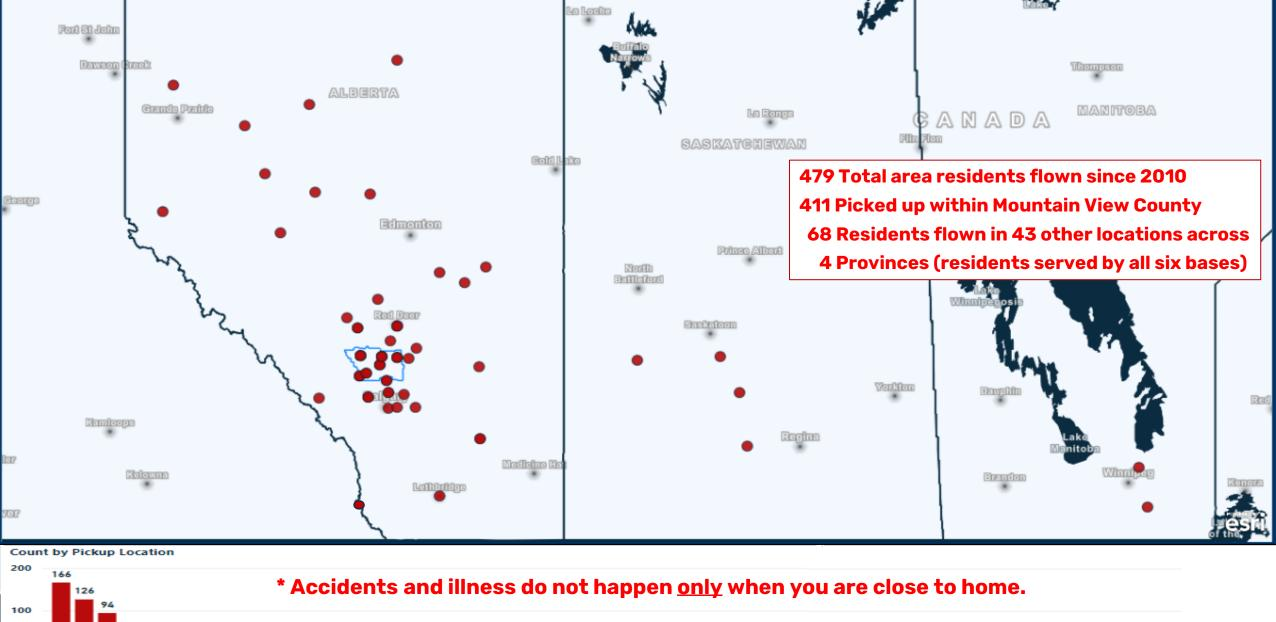
### **2023 Update = 25 residents flown**

6 Olds 4 Sundre 9 Didsbury 3 Water Valley 2 Cremona 1 Carstairs
\*Includes rural residents with postal codes below

Resident Community	5 Yrs Ago	4 Yrs Ago	3 Yrs Ago	2 Yrs Ago	Last Year	5 Year Total	Total Since 2010
Olds	9	9	14	14	9	55	138
Sundre	8	4	13	17	6	48	160
Didsbury	11	4	12	7	11	45	100
Carstairs	6	1	4	6	3	20	47
Cremona	0	1	2	2	2	7	22
Herschel	0	0	0	0	0	0	1
Water Valley	0	0	0	1	3	4	11
Total	34	19	45	47	34	179	479



**Locations where Mountain View Residents Travelled and Needed STARS** 





## More Than Rapid Transport

#### **EMERGENCY LINK CENTRE (ELC)**

 Integrated with all dispatch centres and resources

- Precise GIS mapping coordinates
- Dispatches HALO and HERO response
- 36,000 emergency requests/year

### **STARS Transport Physicians**

- Medical and procedural guidance
- Every critical call / All modes of transport
- Ground ambulance, rotary wing, fixed wing
- Schedule logistical arrangements with receiving Drs. and Hospitals



### **Innovative Leader**

### Night Vision Goggles (NVG)

- 1st Civilian Org. in Canada (2002)
- 50% of calls occur at night

#### **Universal Blood Onboard**

- 1st HEMS in North America (2013)
- Increased to 4 Units
- The difference between life and death.

### New! A Canadian First! Massive Hemorrhage Protocol

- Reverse anticoagulation
- Promote blood clotting in severe trauma patients





International Air Medical Transport Conference (AMTC)

- Rigorous competition
- Triage multiple patients
- Inconceivable critical situations
- · Graded: decision-making
- · Timing and patient outcomes

**STARS - TOP 3 - 21 Years!** 



